

220W-250W Medical Adapter

FSP250M Series



FSP250M Series

FEATURES

- · Wide input range 80-264 VAC
- Meet Energy Efficiency DOE Level VI
- No load power consumption ≤ 0.15W
- · High altitude 5000 meters operation

SAFETY STANDARD APPROVAL







DESCRIPTION

The FSP250M series are high efficiency desktop adapter with IEC 320/C14 or IEC320/C18 AC inlet, which can deliver 220-250 watts continuous output power. All models meet EN55011 and FCC class B emission limits, and are designed for medical applications.

MTBF:

INPUT SPECIFICATIONS

Input voltage: 80-264 VAC

Power derating: Derate linearly from 100% at 90 VAC to

90% at 85VAC and 80% at 80 VAC

Input frequency: 47-63 Hz

Input current: < 2.5 A (rms) / 115 VAC

< 1.25 Å (rms) / 230 VAC

Earth leakage current: < 220 μ A/ 264 VAC, 63 Hz Touch current: < 100 μ A/ 264 VAC, 63 Hz

OUTPUT SPECIFICATIONS

Output voltage/current: See rating chart
Maximum output power: See rating chart

Protection:

Over voltage: Provided on output. Set at 112% to 140%

of its rated output voltage.

Over current: The power supply will shut down without

damage and enter auto-recovery mode.

Over temperature: The power supply will shut down and latch without damage. AC main power off

and on to turn-on power supply again

while cooled down.

Temperature coefficient: All outputs ±0.04% /°C maximum

Transient response: Maximum excursion of 4% or better on all

models, recovering to 1% of final value

within 500µs after a 25% step load change.

GENERAL SPECIFICATIONS

Switching frequency: 50-130 KHz

Power factor: 0.98 Typical at 115 VAC

Efficiency: See rating chart

Hold-up time: 20 ms minimum at 100 VAC Line regulation: ±0.5% maximum at full load

Inrush current: 130 A @ 115 VAC or 260 A @ 230 VAC, at 25°C cold

start

Operating altitude: 5000 meters

Withstand voltage: 4000 VAC from input to output (2 MOPP)

1500 VAC from input to ground (1 MOPP)

500 VAC from output to ground

(For class-II models, 4000VAC from input to output)

100,000 hours at full load at 25°C ambient, calculated

per MIL-HDBK-217F

EMC Performance (IEC60601-1-2)

EN55011: Class B conducted, class B radiated

EN61000-3-2: Harmonic distortion, Class D

EN61000-3-3: Line flicker

EN61000-4-2: ESD, ±15 KV air and ±8 KV contact

EN61000-4-3: Radiated immunity, 10 V/m
EN61000-4-4: Fast transient/burst, ±2 KV
EN61000-4-5: Surge, ±1 KV diff., ±2 KV com.
EN61000-4-6: Conducted immunity, 10 V/ms
EN61000-4-8: Magnetic field immunity, 30 A/m

EN61000-4-11: Voltage dip immunity, 30% reduction for 500 ms, 60%

reduction for 100 ms, and >95% reduction for 10 ms

ENVIRONMENTAL SPECIFICATIONS

Operating temperature: -20°C to $+60^{\circ}\text{C}$ Storage temperature: -40°C to $+85^{\circ}\text{C}$

Operating humidity: 10% to 90% RH non-condensing
Storage humidity: 5% to 95% RH non-condensing
Temperature derating: Derate from 100% at +40°C linearly to

50% at +60°C



220W-250W Medical Adapter

FSP250M Series

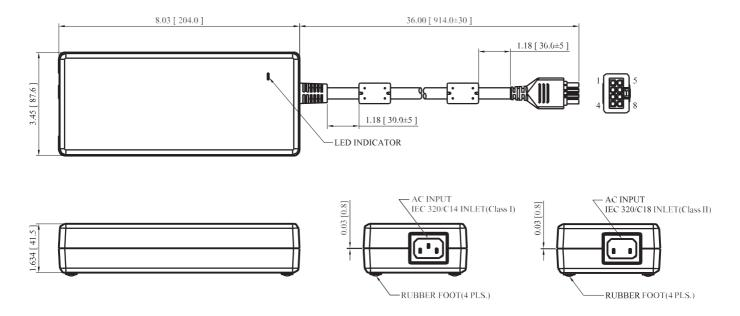
OUTPUT VOLTAGE/CURRENT RATING CHART

Model ⁽¹⁾			Average Active Efficiency (typical)						
Class-I	Class-II	Vo	Min. Current	Max. Current	Tolerance	Ripple & Noise(2)	Max. Power	@ 115 / 230 VAC	
FSP250M-KHA	FSP250M-KHD	12 V	0 A	18.34 A	±5%	120 mV	220 W	89% / 89%	
FSP250M-KBA	FSP250M-KBD	19 V	0 A	13.16 A	±5%	190 mV	250 W	89% / 89%	
FSP250M-KAA	FSP250M-KAD	24 V	0 A	10.42 A	±5%	240 mV	250 W	90% / 90%	
FSP250M-KLA	FSP250M-KLD	30 V	0 A	8.34 A	±5%	300 mV	250 W	90% / 90%	
FSP250M-KEA	FSP250M-KED	36 V	0 A	6.95 A	±5%	360 mV	250 W	90% / 90%	
FSP250M-KFA	FSP250M-KFD	48 V	0 A	5.21 A	±5%	480 mV	250 W	90% / 90%	

- 1. Class-I models are equipped with IEC320/C14 inlet, and Class-II models with IEC320/C18 inlet.
- 2. Ripple and noise is maximum peak to peak voltage value measured at output within 20 MHz bandwidth, at rated line voltage and output load ranges, and with a 47 Felectrolytic capacitor in parallel with a 0.1 Fceramic capacitor across the output.

MECHANICAL SPECIFICATIONS

Output 12 V



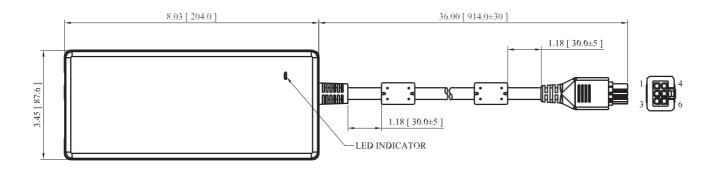


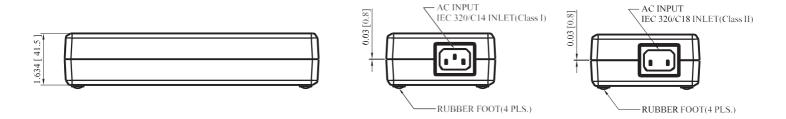
220W-250W Medical Adapter

FSP250M Series

MECHANICAL SPECIFICATIONS

Output 19 V to 48 V





NOTES:

Dimensions shown in inches [mm].

Tolerance 0.02 [0.5] maximum.

Output connector is Molex Mini - Fit receptacle, P/N: 39-01-2060 (or P/N: 39-01-2080) with female terminal #5556 or equivalent, mating with Molex plug 39-01-2066 (or P/N: 39-01-2086) and male terminal #5558 or equivalent. It also mates with Molex headers #5566, #5569, or equivalent.

PIN CHART

Pin No.		1	2	3	4	5	6	7	8
Polarity	Output 12 V	Vo(+)	Return	Return	Return	Vo(+)	Vo(+)	Vo(+)	Return
	Output 19 V to 48 V	Vo(+)	Return	Return	Vo(+)	Vo(+)	Return	-	-